





MASTER 680



Length	Width	Air Chambers	Tube Diameter	Tank Capacity	Capacity of People	Max Load	Max Horse power
680 cm	270 cm	6	55cm	200 Liters	12	1900 Kg	250 HP



FISHING PRO 660



Length	Width	Air Chambers	Tube Diameter	Tank Capacity	Capacity of People	Max Load	Max Horse power
660 cm	260 cm	6	55cm	120 Liters	12	1900 Kg	150 HP



CONTENDER 580



Length	Width	Air Chambers	Tube Diameter	Tank Capacity	Capacity of People	Max Load	Max Horse power
580 cm	240 cm	5	55cm	120 Liters	9	1580 Kg	115 HP



ADVENTURER 520



Length	Width	Air Chambers	Tube Diameter	Tank Capacity	Capacity of People	Max Load	Max Horse power
520 cm	240 cm	5	55cm	120 Liters	8	1400 Kg	90 HP



CHAMPION 480



Length	Width	Air Chambers	Tube Diameter	Capacity of People	Max Load	Max Horse power
480 cm	200 cm	4	50cm	8	1180 Kg	60 HP



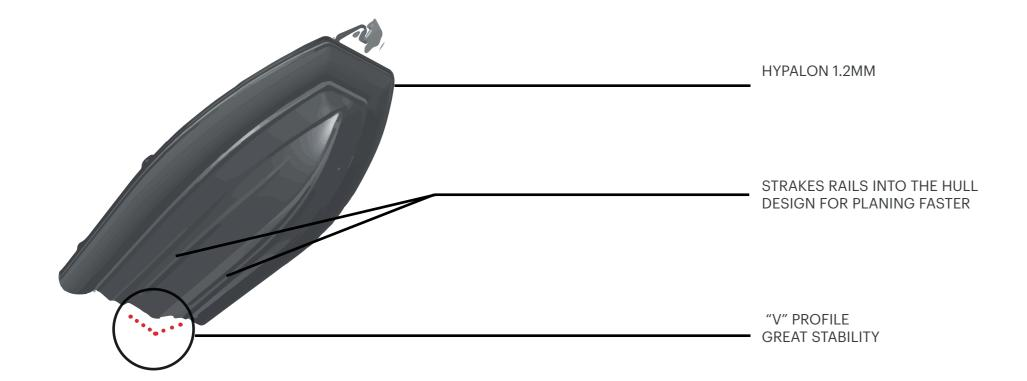
MOTION 430




Length	Width	Air Chambers	Tube Diameter	Capacity of People	Max Load	Max Horse power
430 cm	200 cm	3	50cm	7	1050 Kg	30 HP



CHARACTERISTICS



CHOOSE YOUR BOAT COLOR





PRICE LIST





Payment terms 60% advance and 40% against delivery of the boat - Transfer time is approximately 2 months.

MASTER 680

FISHING PRO 660

CONTENDER 580





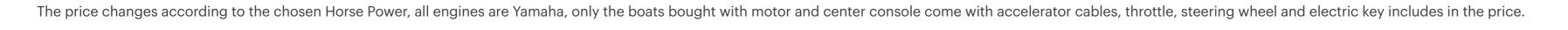
MODEL



CHAMPION 480



MOTION 430





INCLUDES

INFLATOR

TRAILER

BOAT COVER







